1	Measurement report: Occurrence of aminiums
2	in PM _{2.5} during winter in China: aminium
3	outbreak during polluted episodes and potential
4	constraints
5	
6	Yu Xu ^{1,2} , Tang Liu ¹ , Yi-Jia Ma ¹ , Qi-Bin Sun ³ , Hong-Wei Xiao ^{1,2} , Hao Xiao ^{1,2} , Hua-
7	Yun Xiao ^{1,2} *, Cong-Qiang Liu ⁴
8	
9	¹ School of Agriculture and Biology, Shanghai Jiao Tong University, Shanghai 200240,
10	China
11	² Shanghai Yangtze River Delta Eco-Environmental Change and Management
12	Observation and Research Station, Ministry of Science and Technology, Ministry of
13	Education, Shanghai 200240, China
14	³ Dongguan Meteorological Bureau, Dongguan, Guangdong, 523086, China
15	⁴ Institute of Surface-Earth System Science, School of Earth System Science, Tianjin
16	University, Tianjin 300072, China
17	
18	
19	
20	*Corresponding authors
21	Hua-Yun Xiao
22	E-mail: xiaohuayun@sjtu.edu.cn
23	
24	

Abstract: Amines and aminiums play an important role in particle formation, liquidphase reactions, and climate change, attracting considerable attention over the years. Here, we investigated the concentrations and compositions of aminiums in PM_{2.5} in 11 Chinese cities during the winter, focusing on the characteristics of aminiums during the polluted days and the key factors influencing aminium outbreak. Monomethylaminium was the dominant aminium species in most cities except Taiyuan and Guangzhou, followed by dimethylaminium. Diethylaminium dominated the total aminiums in Taiyuan and Guangzhou. Thus, the main amine sources in Taiyuan and Guangzhou were significantly different from those in other cities. The concentrations of the total aminiums (TA) in most cities increased significantly during the polluted days, while relatively weak aminium outbreaks during the polluted days occurred in Xi'an and Beijing. Additionally, the concentrations of TA in Xi'an and Beijing were insignificantly correlated with those of PM_{2.5} and the major acidic aerosol components, while the opposite pattern was observed in 9 other cities. Thus, acid-base chemistry was significantly associated with the formation of aminiums in PM_{2.5} in all cities except Xi'an and Beijing. Based on the sensitivity analysis of the aminiums/ammonium ratio to ammonium changes as well as excluding the effects of relative humidity and atmospheric oxidation, we proposed the possibility of the competitive uptake of ammonia versus amines on acidic aerosols or the displacement of aminiums by ammonia in Xi'an and Beijing (constraining aminium outbreaks). Overall, this study deepens the understanding of the spatiotemporal differences in aminium characteristic and formation in China. However, the uptake of amines on

25

26

27

28

29

30

31

32

33

34

35

36

37

38

39

40

41

42

43

44

45

particles to form aminiums and the relevant influencing factors require further mechanistic research.

49

- 50 Keywords: Aminiums, PM_{2.5} pollution, Aerosol acidity, Spatiotemporal variations,
- 51 Formation mechanism

52

53

54

55

56

57

58

59

60

61

62

63

64

65

66

67

68

1. Introduction

Low-molecular-weight amines are ubiquitous and important in the gaseous and particulate phases (Nielsen et al., 2012; Ge et al., 2011a; Berta et al., 2023). More than 150 amines have been identified in the atmosphere (Ge et al., 2011a). The most abundant and frequently reported amines in field observations are typically C1-C6 alkylamines including dimethylamine, monomethylamine, trimethylamine, diethylamine, ethylamine, 1-propanamine, and 1-butanamine (Yang et al., 2023b; Liu et al., 2023). Amines can participate in various chemical and physical processes in the atmosphere, promoting the formation and growth of new particles and contributing to the production of secondary organic aerosols (Yao et al., 2018; Tong et al., 2020; Møller et al., 2020). Amines are thus considered to have a direct or indirect impact on air quality (Li et al., 2019; Tao et al., 2016; Shen et al., 2023). Air pollution (e.g., haze) caused by high levels of atmospheric fine particles (PM_{2.5}) has received considerable attention in China over the past decade due to rapid industrialization and urbanization (Liu et al., 2022b; Liu et al., 2022c). Evidently, controlling the emission

strength of amine sources and understanding the transformation of atmospheric amines can effectively reduce air pollution in cities.

69

70

71

72

73

74

75

76

77

78

79

80

81

82

83

84

85

86

87

88

89

90

The main sources of atmospheric amines during the air pollution period in cities in China are typically fossil fuel combustion and biomass burning rather than agricultural emissions (Feng et al., 2022; Liu et al., 2022c; Wang et al., 2022; Shen et al., 2017; Ho et al., 2016; Chang et al., 2022). Owing to the water solubility and alkalinity of amines, low-molecular-weight amines in PM_{2.5} during the air pollution period are mainly present in the form of amine salts (i.e., aminiums) via the gas-toparticle partitioning of gaseous amines and subsequent acid-base chemistry (Zhang et al., 2021; Liu et al., 2022a; Ge et al., 2011a; Xie et al., 2018). It should be noted that organic amines (e.g., dimethylamine and trimethylamine) in nanoparticles (<200 nm) may also be largely present in the organic phase (Xie et al., 2018). In addition, oxidative degradation of higher-molecular-weight amines and displacement reactions are also potential formation pathways of aminiums in PM_{2.5} (Tao et al., 2021; Qiu and Zhang, 2013; Tong et al., 2020). Although previous observational studies have investigated the compositions, concentrations, sources, and formation processes of low-molecular-weight aminiums in the particle phase in urban areas of Shanghai (Liu et al., 2023), Guangzhou (Shu et al., 2023), Qingdao (Liu et al., 2022c), Xuzhou (Yang et al., 2023b), China, there has been relatively little focus on the association between PM_{2.5} and amine outbreaks. A recent study conducted in Wangdu County, Hebei Province, China has suggested that amines exhibited outbreak characteristics during the haze episode (Feng et al., 2022). Climate and air pollution conditions can

vary greatly from city to city due to the vastness of China. However, it is poorly understood how the characteristics and formation processes of low-molecular-weight aminiums in PM_{2.5} vary between clean and polluted days in different cities in China, which may hinder the further assessment of the environmental impacts of amines with regional differences.

In winter in China, air pollution episodes are more frequent compared to other seasons. Thus, we present the measurements of aminiums in PM_{2.5} collected from 11 different Chinese cities during the winter (2017–2018). The aims of this study are (1) to investigate the spatial differences in the compositions and concentrations of aminiums in PM_{2.5}, with a focus on the difference between them on clean days and polluted days, and (2) to understand the key factors controlling the formation of aminiums in PM_{2.5} in different cities.

2. Materials and Methods

2.1. Site Description and Sample Collection

A total of eleven urban sites were selected for aerosol sample collection, including Beijing (BJ; 116.41°E, 40.04°N), Taiyuan (TY; 112.58°E, 37.80°N), Xi'an (XA; 108.98°E, 34.25°N), Lanzhou (LZ; 103.73°E, 36.11°N), Haerbin (HEB, i.e., Harbin; 126.64°E, 45.77°N), Wulumuqi (WLMQ, i.e., Urumqi; 87.75°E, 43.86°N), Chengdu (CD; 104.14°E, 30.68°N), Guiyang (GY; 106.73°E, 26.58°N), Guangzhou (GZ; 113.35°E, 23.18°N), Wuhan (WH; 114.36°E, 30.55°N), and Hangzhou (HZ; 120.16°E, 30.30°N) sites (**Figure S1**). HZ and GZ are megacities situated in the

Yangtze River Delta (YRD) and Pearl River Delta (PRD) regions respectively, both of which have developed economies. WH is located in the central region of China. CD and GY are representative cities in southwest China. LZ, XA, TY, BJ, and HEB are cities in northern China. WLMO, located in northwest China, is the largest inland city farthest from the ocean in the world. Obviously, the varying geographical locations and economic development levels of different cities lead to different air pollution and climate conditions between them. PM_{2.5} sampling in most cities was conducted on the rooftops of buildings (4–6 floors in total) using a high-volume air sampler (Series 2031, Laoying, China) from December 1, 2017 to January 21, 2018 (winter). Specifically, the sampling periods in LZ, TY, HEB, BJ, XA, WLMQ, CD, WH, HZ, GZ, and GY were Dec. 2-30, 2017, Dec. 2–30, 2017, Dec. 18, 2017 – Jan. 15, 2018, Dec. 22, 2017 – Jan. 21, 2018, Dec. 22, 2017 – Jan. 20, 2018, Mar. 3–28, 2018, Dec. 1 – 31, 2017, Dec. 6–29, 2017, Dec. 4–31, 2017, Dec. 1–30, 2017, and Dec. 10, 2017 – Jan. 11, 2018, respectively (**Tables** S1-S3). At each site, PM_{2.5} was sampled once every one to two days for ~24 hours on prebaked quartz fiber filters (500 °C for 8 hours). Moreover, two random blank filters were collected. The total number of PM_{2.5} samples at each sampling site was shown in **Tables S1-S3**. All samples were stored at −30 °C. Meteorological data such as

113

114

115

116

117

118

119

120

121

122

123

124

125

126

127

128

129

130

131

132

133

134

precipitation, wind speed, temperature, and relative humidity (RH), as well as concentrations of various pollutants were recorded during the sampling campaigns from the adjacent environmental monitoring stations. Sampling periods were classified as either clean or polluted days based on a daily average PM_{2.5} mass 6

concentration of 75 µg m⁻³ (Zhang and Cao, 2015).

136

137

138

139

140

141

142

143

144

145

146

147

148

149

150

151

152

153

154

155

156

135

2.2. Chemical Analysis

The extraction of low-molecular-weight aminiums in the filter samples was carried out using the method described in our recent publication (Liu et al., 2023) and in a previous study (Liu et al., 2017). Briefly, the sample was filtered using a 0.22 µm Teflon syringe filter (CNW Technologies GmbH) after extraction with Milli-Q water (\sim 18.2 M Ω cm). The aminiums in the extracts that underwent pH regulation were derivatized using 0.1 mL of benzenesulfonyl chloride (BSC). The tube containing the derivatives was sealed and agitated for 30 minutes. To remove excess derivatization reagents, the extracts were agitated again for 30 minutes at 80°C after adding NaOH solution (0.5 mL of 10 mol L⁻¹). Once the mixed solution had cooled down, it was acidified with a solution of HCl to adjust the pH to 5.5. A further extraction of derivatives was carried out by adding dichloromethane. It is important to mention that the organic phase was treated with Na₂CO₃ solution and anhydrous Na₂SO₄ sequentially. A stream of nitrogen gas was used to concentrate the organic extracts. Finally, the sample was analyzed using GC-MS after adding dichloromethane and hexamethylbenzene. Dimethylaminium (DMAH⁺), monomethylaminium (MMAH⁺), ethylaminium (EAH⁺), propylaminium diethylaminium $(DEAH^{+}),$ $(PAH^{+}),$ butylaminium (BAH⁺), and pyrrolidinium (PYRH⁺) were quantified. Aminium recoveries varied between 73% for DMAH⁺ and 112% for PAH⁺. The detection limits of the aminium measurements ranged from 0.8 ng mL⁻¹ for DEAH⁺ to 2.8 ng mL⁻¹ for MMAH⁺. Aminiums are undetectable in the blank. Detailed data quality controls were described in our recent publication (Liu et al., 2023). It should be noted that we did not consider the impact of continuous aging of aminiums collected on the filter on the measurement results. This is mainly due to the following reasons. The PM_{2.5} samples investigated in this study are all acidic (**Tables S1–S3**), promoting the protonation of amino groups. The protonated amino group is difficult to undergo oxidation by oxidants (e.g., hydroxyl radicals and ozone) (Nielsen et al., 2012).

Another filter cut was extracted with Milli-Q water to measure the concentrations of inorganic ions (e.g., NO₃, SO₄²⁻, NH₄⁺, K⁺, Na⁺, Ca²⁺, and Mg²⁺) and organic acids (e.g., acetic acid, formic acid, succinic acid, oxalic acid, glutaric acid, and methanesulfonic acid) (Xu et al., 2022a; Xu et al., 2023; Liu et al., 2023; Lin et al., 2023). These inorganic ions were quantified via an ion chromatograph system (Dionex Aquion, Thermo Scientific, USA).

2.3. Parameter calculation

The thermodynamic model (ISORROPIA-II) was used for the prediction of the mass concentration of aerosol liquid water (ALW) and the pH value, which was detailed in our previous studies (Xu et al., 2022b; Xu et al., 2020; Xu et al., 2023). The ventilation coefficient (VC) can be used as an indicator to assess the state of atmospheric dilution of pollutant concentrations (Gani et al., 2019). It is calculated by multiplying the wind speed by the planetary boundary layer height (PBLH) (Yang et al., 2023a).

179

180

181

182

183

184

185

186

187

188

189

190

191

192

193

194

195

196

197

198

199

200

3. Results and discussion

3.1. Compositions of aminiums in PM_{2.5} in China during winter

Figure 1 shows the average percentage distributions of various aminiums in PM_{2.5} collected in different cities in China during winter, with a comparison between their mass fractions on clean and polluted days. MMAH⁺ was the predominant species among the aminiums investigated in PM_{2.5} in most cities in northern China, including LZ, XA, HEB, BJ, and WLMQ. MMAH⁺ and DMAH⁺ (as the second most abundant species) constituted over 63% of the total aminium concentrations in those northern cities. The relatively minor species, including DEAH⁺, EAH⁺, PAH⁺, BAH⁺, and PYRH⁺, contributed between 1% and 18% of the total aminium concentrations. The predominance of MMAH⁺ was also found in cities in the YRD (HZ), central (WH), and southwestern (CD and GY) China, closely followed by DMAH⁺. Previous studies conducted in Xi'an (winter, China) (Ho et al., 2015), Beijing (winter, China) (Wang et al., 2022; Ho et al., 2016), Nanjing (winter, China) (Liu et al., 2023) Shanghai (winter, China) (Liu et al., 2023), Xiamen (winter, China) (Ho et al., 2016), Hong Kong (winter, China) (Ho et al., 2016), and Arabian Sea (autumn and winter) (Gibb et al., 1999), as well as at mountain (autumn, Nanling, China) (Liu et al., 2018) and background (winter, Puding, China) (Liu et al., 2023) sites have suggested that the mass concentration fraction of MMAH⁺ was highest in the measured aerosol amine salts. The Henry's constants of MMA $(3.65 \times 10^1 \text{ mol kg}^{-1} \text{ atm}^{-1})$, DMA $(3.14 \times 10^1 \text{ mol kg}^{-1} \text{ atm}^{-1})$ mol kg⁻¹ atm⁻¹), and EA $(3.55 \times 10^1 \text{ mol kg}^{-1} \text{ atm}^{-1})$ are relatively lower than those of the other amines investigated (e.g., 1.32×10^2 mol kg⁻¹ atm⁻¹ for DEA) (Ge et al., 2011b), implying that the potential of MMA, DMA, and EA to be partitioned into aqueous particles was weaker compared to DEA. Additionally, the gaseous forms of these determined aminiums typically have strong alkalinity (Ge et al., 2011b). The aerosol samples in this study were all acidic (**Tables S1–S3**). Thus, these results imply that the increased emissions of MMA and DMA may partially explain the higher abundance of MMAH⁺ and DMAH⁺ in PM_{2.5} in these investigated cities during winter.



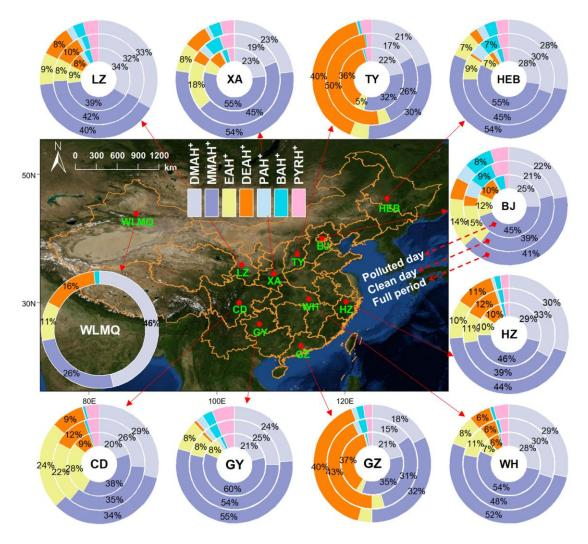


Figure 1. Average percentage distributions of various aminiums in PM_{2.5} collected in different cities in China during winter. The map was obtained from [©]MeteoInfoMap (version 3.3.0) (Chinese Academy of Meteorological Sciences, China).

213

214

215

216

217

218

219

220

221

222

223

224

225

226

227

228

229

230

231

210

211

212

In another northern city (i.e., TY), DEAH+ was the most abundant aminium species (40% of the total aminium concentrations), followed by MMAH⁺ (30%) and DMAH⁺ (21%). The composition characteristic of aminiums in the city of GZ (PRD area) was similar to that observed in TY (Figure 1). Anthropogenic emissions, including vehicle exhaust and industrial production are considered to be the main contributors to aerosol DEAH⁺ in urban areas (Chen et al., 2022b; Chen et al., 2019; Yang et al., 2023b; Chang et al., 2022). A recent study has suggested that ethanol gasoline vehicles can emit a large amount of ethyl-amines, leading to the outbreak of DEAH⁺ during the haze episodes in Hebei Province (North China) (Feng et al., 2022). Thus, the relative emission strength of anthropogenic DEA in the investigated amines was probably higher in TY (an inland city with application of ethanol gasoline vehicles) than in other cities. In addition, previous studies have suggested that aerosol DEAH⁺ can also be largely derived from marine emissions (Facchini et al., 2008; Dall'osto et al., 2019). Since GZ is a developed coastal city, local aerosol aminiums may be influenced by large gaseous DEA inputs from both local industrial production and marine sources.

The mass concentration fractions of aminiums on clean and polluted days were also compared (**Figure 1**). The dominant aminium species (i.e., MMAH⁺, DMAH⁺, or

DEAH⁺) in PM_{2.5} in all cities were not replaced by other aminiums from the clean days to the polluted days. This likely suggests that the main sources of atmospheric gas-phase amines in the cities did not change significantly on the polluted days. In addition, the proportions of MMAH⁺ (solubility of 23.76 mol kg⁻¹ for aminium chloride form (Ge et al., 2011b)) and DMAH⁺ (solubility of 44.80 mol kg⁻¹ for aminium chloride form (Ge et al., 2011b)) tended to further increase from the clean days to the polluted days, while that of DEAH⁺ with relatively low solubility (solubility of 20.52 mol kg⁻¹ for aminium chloride form (Ge et al., 2011b)) showed a decreasing trend, especially in TY and GZ (where DEAH⁺ was dominant). The concentrations of ALW in PM_{2.5} were generally much higher on polluted days than on clean days, especially in the northern cities (**Tables S1–S3**). Clearly, liquid-phase processes likely played an important role in the formation of aminiums on polluted days.

3.2. Aminium concentrations and their linkage with PM_{2.5} variations

Figure 2 shows the average concentration distributions of various aminiums in PM_{2.5} collected in different cities in China during winter, focusing on the difference between their concentrations on clean days and polluted days. The concentrations of total aminiums (TA) in TY ranged from 17.50 to 149.00 ng m⁻³, with an average of 56.90 ± 41.81 ng m⁻³. This average TA level was the highest among all the cities investigated. The average concentration of TA in WLMQ was found to be the lowest $(4.16 \pm 1.24 \text{ ng m}^{-3})$, with a range of 2.10– 6.50 ng m^{-3} . As previously mentioned,

WLMQ is a vast city with a lower population density and less developed industries compared to the more developed northern and coastal cities in China. Additionally, this region is surrounded by barren mountains and sandy land (Ma et al., 2024) (**Figure 2**). Apparently, the weak amine emission intensity appears to be responsible for the low levels of aminiums in the WLMQ.

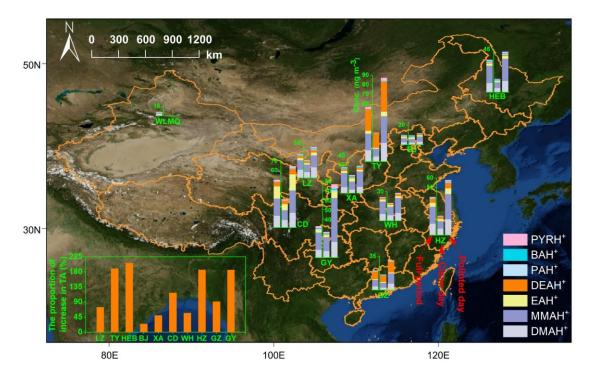


Figure 2. Average concentration distributions of various aminiums in PM_{2.5} collected in different cities in the winter in China. The stacked bar chart from left to right indicates the data for the full sampling period, the clean day, and the polluted day in turn. The column chart in the bottom left corner shows the proportion of the increase in TA concentration from the clean days to the polluted days. The map was obtained from [©]MeteoInfoMap (version 3.3.0) (Chinese Academy of Meteorological Sciences,

China).

Table S4 provides an overview of the aminiums detected in atmospheric fine

particles detected in different seasons and regions. The ranges of average TA concentrations in the northern cities (i.e., HEB, BJ, TY, XA, LZ, and WLMQ) generally overlapped with those measured in the coastal (GZ and HZ), central (WH), and southwestern (CD and GY) cities in this study (Tables S1-S3). Moreover, the average TA concentrations investigated here (4.16 ng m⁻³ – 56.90 ng m⁻³) were also within the observation ranges reported in previous studies (1.49 ng m⁻³ – 329.80 ng m⁻³ ³) (**Table S4**) (Ho et al., 2016; Liu et al., 2023; Shen et al., 2017; Huang et al., 2016; Choi et al., 2020; Liu et al., 2018; Shu et al., 2023). MMAH⁺, as the dominant aminium species in most of cities, showed the highest (18.33 \pm 12.82 ng m⁻³) and lowest (1.07 \pm 0.55 ng m⁻³) average concentrations in HEB and WLMQ, respectively. DEAH+ was the most abundant aminium species in TY and GZ, with average concentrations of 22.62 \pm 17.62 ng m⁻³ and 8.16 \pm 4.65 ng m⁻³, respectively (**Tables** S1 and S3). Two previous studies conducted in the GZ area in winter (2021 and 2015– 2016) showed similar average DEAH⁺ (~ 7 ng m⁻³) levels to this study (Liu et al., 2022b; Shu et al., 2023). However, DEAH+ was not identified as the dominant aminium component in those two previous studies. Furthermore, lower aminium concentrations (< 8 ng m⁻³) were generally found in most of the marine and polar regions (Dall'osto et al., 2019; Corral et al., 2022). In general, the concentration and composition of aminiums vary spatially, which may be attributed to spatial differences in amine sources, emission intensities, and the main factors affecting aminium formation.

269

270

271

272

273

274

275

276

277

278

279

280

281

282

283

284

285

286

287

288

289

290

The average concentrations of TA in all the investigated cities exhibited a similar

variation pattern from clean to polluted days, which was characterized by higher levels on polluted days (Figure 2). Specifically, the average aminium concentration showed an increase of up to 206% in HEB during the polluted period. TA concentrations in LZ, TY, CD, HZ, and GZ also increased greatly by 91% (in GZ) -190% (in TY). It seems that PM_{2.5} pollution can be accompanied by an outbreak of aminiums. In contrast, a relatively small percentage increase in TA concentration during the polluted days was found in WH (57%), XA (50%), and BJ (25%). To further explore the linkage between changes in PM_{2.5} and fluctuations in aminiums, the temporal variations in the mass concentrations of aminiums and PM_{2.5} were compared across various cities (Figure 3). The concentrations of total and major aminiums in LZ, TY, HEB, WLMQ, CD, WH, HZ, GZ, and GY showed a temporal variation highly similar to that of PM_{2.5}, as indicated by a significant correlation between TA and PM_{2.5} in these cities (r = 0.61-0.85, P < 0.05). However, high levels of PM_{2.5} can correspond to low levels of aminiums in XA (e.g., Dec. 29 and Jan. 2, 14, 15, and 16) and BJ (e.g., Dec. 28, 30). The correlations between TA and PM_{2.5} in these two cities were also insignificant (P > 0.05). These results suggest that the formation of aminiums in XA and BJ during the polluted period may be constrained by some special factors, which will be discussed in the following discussion.

291

292

293

294

295

296

297

298

299

300

301

302

303

304

305

306

307

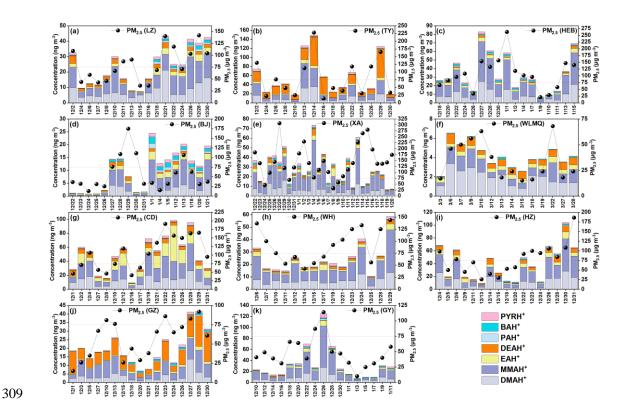


Figure 3. Temporal variations in the mass concentrations of aminiums and PM_{2.5} observed at the (a) LZ, (b) TY, (c) HEB, (d) BJ, (e) XA, (f) WLMQ, (g) CD, (h) WH, (i) HZ, (j) GZ, and (k) GY sites.

3.3. Formation of aminiums and potential ammonia suppression in aminium outbreaks

It is well documented that aminiums in PM_{2.5} can be formed mainly via the uptake of their gaseous form (i.e., amines) by aqueous particles, followed by acid-base neutralization reactions (Ge et al., 2011b; Xie et al., 2018; Sauerwein and Chan, 2017; Qiu and Zhang, 2013; Liu et al., 2023). Clearly, the formation of particle-phase aminiums was closely associated with the origins of the corresponding gas-phase amines (as precursors of aminiums). We found that TA and major aminiums (e.g., MMAH⁺, DMAH⁺, and DEAH⁺) showed a significant positive correlation (P < 0.05)

with either SO₂, NO₂, or K⁺ (as indicators of fuel combustion and biomass burning (Tian et al., 2020; Liu et al., 2023; Kunwar and Kawamura, 2014)) in LZ, TY, HEB, BJ, WLMQ, CD, WH, HZ, GZ, and GY (Figure 4 and Figure S2). Thus, although lacking sufficient indicators (e.g., biogenic source traces) to trace the source of amines, our results can at least indicate that fossil fuel combustion or biomass burning may be important contributors to atmospheric amines in most of the investigated cities during the winter. This consideration was also supported by previous studies about the potential source analysis of aerosol aminiums in Guangzhou, Xuzhou, and Wulumuqi during the winter (Yang et al., 2023b; Shu et al., 2023; Ma et al., 2024). In contrast, the concentrations of TA in XA were weakly correlated (P > 0.05) with those of K⁺, SO₂, and NO₂. Several studies conducted in XA have suggested that aerosol nitrogencontaining organic compounds can be largely derived from fossil fuel combustion and biomass burning (Zhang et al., 2023a; Zhang et al., 2023b; He et al., 2023; Yang et al., 2024). Moreover, the traditional method of identifying amine sources through correlation analysis (Berta et al., 2023; Liu et al., 2022b; Liu et al., 2022a; Huang et al., 2022; Corral et al., 2022) can also have significant uncertainties, as implied by the following two cases. First, the uptake of amines by aerosol particles might be constrained by low ALW concentration, weak particle acidity, or high ammonia levels (Liu et al., 2022b; Chen et al., 2022a; Ge et al., 2011b; Sauerwein and Chan, 2017; Chan and Chan, 2013; Wang et al., 2010). Second, amines might be largely decomposed by atmospheric oxidants (e.g., hydroxyl radical and ozone) (Nielsen et al., 2012; Qiu and Zhang, 2013). Thus, the abovementioned weak correlations

323

324

325

326

327

328

329

330

331

332

333

334

335

336

337

338

339

340

341

342

343

between aminiums and indicators in XA cannot definitely indicate that the contributions of fossil fuel combustion and biomass burning to amines in XA were insignificant. Presumably, the prerequisite for amine source apportionment using the correlation between aminiums and indicators is that the gas-phase amines can be largely converted into aminiums in PM_{2.5} through secondary processes without the influence of constrained factors. To further explore this issue, the following discussion focuses on the main factors affecting the formation of aminiums in particles.

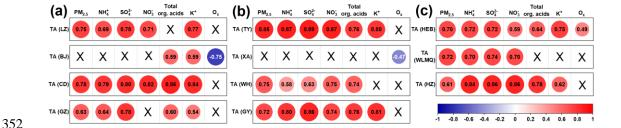


Figure 4. Diagrams presenting correlations between the concentrations of TA and other parameters at $(\mathbf{a}-\mathbf{c})$ different sites. The colors of the different solid circles indicate different correlation coefficients r. The size of the solid circle indicates the significance of the correlation between the two corresponding parameters: the larger circle indicates that the correlation is more significant, while the symbol "×" indicates that the P-value is greater than 0.05.

The concentrations of TA in LZ, TY, HEB, WLMQ, CD, WH, HZ, GZ, and GY showed significant positive correlations (P < 0.01) with those of the acidic components (e.g., NO_3^- , SO_4^{2-} , organic acids, and acidity (expressed as $[(NO_3^- + 2SO_4^{2-}) - NH_4^+]$) (Feng et al., 2022)), whereas an insignificant correlation (P > 0.05) was found between them in BJ and XA (**Figure 4** and **Figure S3**). Thus, acid-base

chemistry was tightly associated with the formation of aminiums in PM_{2.5} at all sites excepting BJ and XA. A recent laboratory study has suggested that amines can be neutralized by H₃O⁺ to form aminiums within picoseconds under conditions of high concentrations of particle sulfuric acid (Zhang et al., 2021). In addition, it has also been found that organic acids (e.g., formic acid) are able to participate in the nucleation of methanesulfonic acid-methylamine through an acid-base reaction (Zhang et al., 2022). The particles are acidic (especially on polluted days) at all study sites, with an average pH value ranging from 2.4 to 5.7 (Tables S1-S3). Amines can also partition into the particles by direct dissolution under high RH conditions (Ge et al., 2011b). Significantly increased RH values (i.e., high ALW) (Figure 5a) and acidic components (Figure 5b) on polluted days were also observed in XA and BJ. Nevertheless, the insignificant correlation between aminiums and acidic components and ALW concentrations in XA and BJ, together with a relatively small proportional increase in aminiums (Figure 2) from clean to polluted days at these two sites suggest that besides acidity and RH, there were other key factors affecting aminium formation in XA and BJ. As we know, the oxidative degradation of amines is one of the main pathways for the removal of atmospheric amines (Qiu and Zhang, 2013; Murphy et al., 2007). Furthermore, for atmospheric oxidants (e.g., hydroxyl radical) reacting with low-molecular-weight alkylamines, a negative temperature dependence of the rate coefficients has been reported (Nielsen et al., 2012). However, the winter air temperature in northern China was relatively low (< 0 °C in XA and BJ) (Tables S1-S3); moreover, there was no significant change in the atmospheric oxidation

365

366

367

368

369

370

371

372

373

374

375

376

377

378

379

380

381

382

383

384

385

(indicated by O_x levels ($O_x = O_3 + NO_2$)) of polluted and clean days in XA (higher O_x level during clean days) and BJ. In particular, the protonated amino group has been suggested to be difficult to undergo oxidation by hydroxyl radicals and ozone (Nielsen et al., 2012). Accordingly, atmospheric oxidation and temperature may not be the main factors affecting changes in aminium concentrations from clean to polluted days. Furthermore, the insignificant correlation between aminiums and acidic components in XA and BJ suggests that other factors affecting aminium formation must be considered.

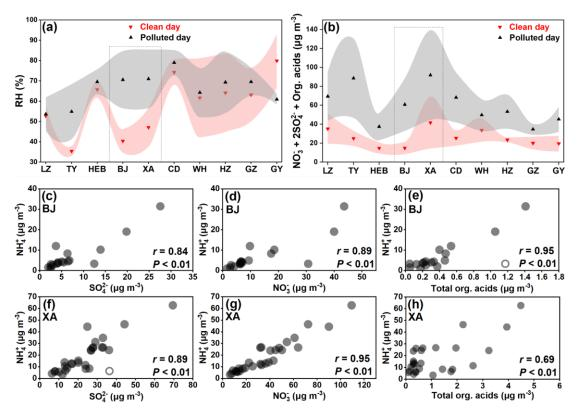


Figure 5. The values of (a) RH and the concentrations of (b) major acidic components (expressed as $NO_3^- + 2SO_4^{2-} + \text{total organic acids}$) on clean and polluted days in different cities. The triangle and the shaded area represent the mean value and the associated standard deviation, respectively. The correlations of NH_4^+ with the

concentrations of NO_3^- , SO_4^{2-} , and total organic acids at (**c**-**e**) BJ and (**f**-**h**) XA. Open circles represent outliers.

402

403

404

405

406

407

408

409

410

411

412

413

414

415

416

417

418

419

420

421

400

401

Furthermore, we found that the concentrations of NH_4^+ were strongly (P < 0.01) correlated with those of acidic components in XA and BJ (Figures 5c-h). This indicates that the acidity of the particles was sufficient for the uptake of ammonia to form ammonium at these two study sites. Typically, the concentration of ammonia in the atmosphere is 1 to 3 orders of magnitude higher than that of low-molecular-weight alkylamines (Zheng et al., 2015; You et al., 2014; Yao et al., 2016; Wang et al., 2010). The uptake coefficient of alkylamines on acidic particles is lower than that of ammonia (Wang et al., 2010); moreover, Wang et al. (2010) proposed that fresh H₂SO₄ particles can be overwhelmingly neutralized by ammonia when both amines and ammonia are present in the air. In particular, although the strong acidic condition was conducive to the formation of aminiums, amines and ammonia may compete for uptake into acidic aerosol particles (Chen et al., 2022a). Thus, the constraint of ammonia on amine uptake at much higher ammonia levels than amine levels may be a possible explanation for the insignificant acid-dependent aminium formation in XA and BJ (Figures 4a,b).

To further explore the role of ammonia (or ammonium) in aminium formation, the average ratios of TA to NH₄⁺ on clean and polluted days in different cities were examined (**Figure 6a** and **Table S1–S3**). The average ratios of TA to NH₄⁺ were found to be lower in XA and BJ, especially on the polluted days, which was similar to the

characteristics of the TA/(NH₃ + NH₄⁺) ratios (**Figure S4**). The sensitivity analysis of the TA/NH₄⁺ ratio (the lowest in XA and BJ) to NH₄⁺ changes (Figures 6b,c and Figure S5) suggests that when TA/NH₄⁺>2, the NH₄⁺ concentrations in XA and BJ remained at a relatively low level (less than 6 µg m⁻³ and 15 µg m⁻³ in BJ and XA, respectively) with the increase of TA/NH₄⁺ ratio, indicating that the formation of aminiums was not limited by ammonia at low amine and ammonium levels (in this case, TA was significantly (P < 0.01) correlated with NH₄⁺). When TA/NH₄⁺ < 2, the formation of aminiums may be constrained by higher amine and ammonium levels, which can also be supported by the insignificant (P > 0.05) correlation between TA and NH₄⁺ in this case. In contrast, the distributions of the ratios of TA to NH₄⁺ in other cities were mainly in regions greater than 2 (Figure S5). The TA concentrations were thus significantly positively correlated with ammonium in these cities (excepting BJ and XA) (Figure 4). A recent study on the uptake of marine aerosol DMA by acidic aerosols has found that the concentrations of particle DMAH⁺ generally decreased with increasing atmospheric ammonia concentrations (Chen et al., 2022a); moreover, these researchers proposed the possibility that aminiums can be displaced by ammonia in a high ammonia environment. Accordingly, high atmospheric ammonia levels can indeed constrain the conversion of amines to aminiums, even if the aerosol is acidic. In addition, due to the lower VC values (Tables S1-S3) on polluted days compared to clean days, the atmospheric amines were less able to diffuse on polluted days. This may result in an accumulation of aminiums on polluted days via acid-base chemistry. However, a large decrease in average TA/NH₄⁺ and TA/(NH₃ + NH₄⁺) ratios

422

423

424

425

426

427

428

429

430

431

432

433

434

435

436

437

438

439

440

441

442

from clean to polluted days occurred in XA (t-Test, P < 0.05) (Figure 6a, Figure S4, and Table S1–S3), followed by BJ. These results indicate that the uptake of amines on acidic particles relative to that of ammonia was significantly reduced from clean to polluted days in XA. It should be noted that this reduced case may also occur in BJ, while it is statistically insignificant. Presumably, the aminiums/ammonium ratio was likely an important indicator to reveal the competitive uptake of ammonia against amines on acidic aerosols, or the displacement of aminiums by ammonia in a high ammonia environment. Thus, this study provides a special field case that emphasizes the potential suppression of ammonia on aminium outbreaks during the polluted days.

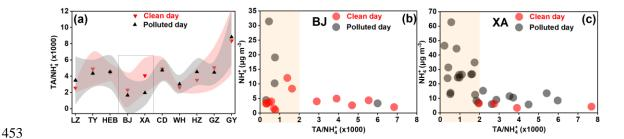


Figure 6. The (**a**) average ratio of TA to NH₄⁺ on clean and polluted days in different cities. The triangle and the shaded area represent the mean value and the associated standard deviation, respectively. Scatterplots of the mass concentration of NH₄⁺ with the ratio of TA to NH₄⁺ at the (**b**) BJ and (**c**) XA sites.

4. Conclusions and atmospheric implications

The concentrations, compositions, and temporal and spatial variations of aminiums in PM_{2.5} in 11 different Chinese cities during the winter were systematically investigated to reveal the key factors affecting the aminium outbreak during the polluted days. Specifically, MMAH⁺ was the dominant species among the aminiums

investigated in PM_{2.5} in most cities, including LZ, XA, HEB, BJ, WLMQ, HZ, WH, CD, and GY, followed by DMAH⁺. In contrast, DEAH⁺ was found to be the most abundant aminium species in TY and GZ, followed by MMAH⁺ and DMAH⁺. This result can be attributed to the fact that the main sources of amines in TY and GZ were significantly different from those in other cities. However, due to the lack of amine emission inventories and sufficient tracers in these investigated cities, this study did not provide a detailed analysis of the specific sources of amines in these investigated cities.

We found that the concentrations of TA and major aminiums in all cities showed a similar pattern of variation from the clean days to the polluted days, which was characterized by higher levels on the polluted days. However, the lowest percentage increase in TA concentration during the polluted days was found in XA (50%) and BJ (25%). Moreover, the concentrations of TA in XA and BJ were insignificantly (P > 0.05) correlated with those of PM_{2.5} and the main acidic components in PM_{2.5}. However, the significant correlations of TA with PM_{2.5} and the main acidic components were observed in other cities. Thus, acid-base chemistry was strongly associated with the formation of aminiums in PM_{2.5} in all cities with the exception of XA and BJ. The concentrations of NH₄+ were significantly (P < 0.01) correlated with those of the acidic components in XA and BJ, indicating that the acidity of the particles was sufficient for the uptake of ammonia to form ammonium at these two sites. Further, based on the sensitivity analysis of the TA/NH₄+ ratio (the lowest in XA and BJ) to NH₄+ changes as well as excluding the effects of ALW and atmospheric

oxidation, we proposed a possibility about the competitive uptake of ammonia against amines on acidic aerosols in the ambient atmosphere in XA and BJ. This consideration may explain the insignificant acid-dependent aminium formation in XA and BJ. The main finding of this study has been illustrated in a diagram (**Figure 7**).

486

487

488

489

490

491

492

493

494

495

496

497

498

499

500

501

502

503

504

505

506

507

In general, this study has preliminarily explored the characteristics of aminiums, ammonium, and PM_{2.5} from the clean days to the polluted days according to the observational data from 11 different Chinese cities, highlighting the possibility of the competitive uptake of ammonia versus amines on acidic aerosols, or the displacement of aminiums by ammonia under a high ammonia condition. Although a recent study has also demonstrated the possibility of individual aminium being displaced by ammonia in an environment of high ammonia level (Chen et al., 2022a), the uptake of amines on particles to form aminiums and the mechanisms of relevant influencing factors are still not fully understood. This is because acidity, environmental ammonia and amine content, temperature, and liquid-phase reactions all affect the uptake of amines, although acid-base neutralization of amines seems to be the most important pathway for amine uptake. Furthermore, if the uptake of amines is significantly constrained by the aforementioned factors, the traditional source apportionment methods using correlation analysis between particle aminiums and tracers will have significant uncertainty due to the weakened partitioning of the amines into the particle phase (i.e., causing insignificant correlations between aminiums and indicators). Further laboratory validation experiments are required to substantiate this inference. In addition, it is essential to conduct prolonged observational research in settings with

elevated ammonia levels and depleted amine concentrations in the near future.

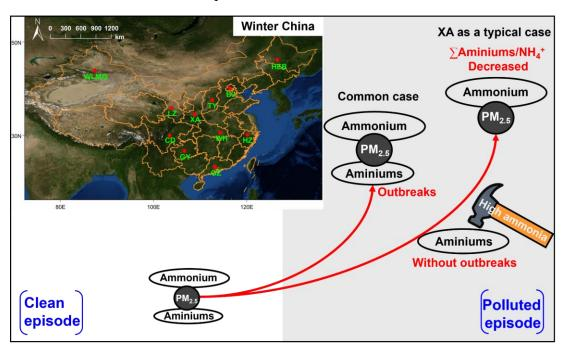


Figure 7. Conceptual illustration showing the characteristics of aminiums, ammonium, and PM_{2.5} from the clean days to the polluted days. The map was obtained from [©]MeteoInfoMap (version 3.3.0) (Chinese Academy of Meteorological Sciences, China).

Data availability. The data in this study are available at https://doi.org/10.5281/zenodo.11102019 (Xu et al., 2024).

Supplement. Four tables (Tables S1–S4) and five extensive figures (Figures S1–S5) are provided in the Supplement. The supplement related to this article is available online.

Author contributions. YX and HYX designed the study. YX, YJM, QBS, HWX, and 522 HX performed field measurements and sample collection; TL performed chemical 523 524 analysis; YX performed data analysis; YX wrote the original manuscript; and YX, HYX, and CQL reviewed and edited the manuscript. 525 526 Competing interests. The contact author has declared that none of the authors has 527 any competing interests. 528 529 530 **Acknowledgements.** The authors are very grateful to the editor and the anonymous referees for the kind and valuable comments that improved the paper. 531 532 533 Financial support. This study has been kindly supported by the National Natural Science Foundation of China (grant no. 42303081) (Yu Xu) and the Shanghai Sailing 534 Program of Shanghai Science and Technology Commission (grant no. 22YF1418700) 535 536 (Yu Xu). 537 Review statement. This paper was edited by Roya Bahreini and reviewed by three 538 anonymous referees. 539 540

References

541

Berta, V. Z., Russell, L. M., Price, D. J., Chen, C. L., Lee, A. K. Y., Quinn, P. K.,
Bates, T. S., Bell, T. G., and Behrenfeld, M. J.: Non-volatile marine and non-

- refractory continental sources of particle-phase amine during the North Atlantic
- Aerosols and Marine Ecosystems Study (NAAMES), Atmos. Chem. Phys., 23, 2765-
- 546 2787, 10.5194/acp-23-2765-2023, 2023.
- Chan, L. P. and Chan, C. K.: Role of the Aerosol Phase State in
- 548 Ammonia/Amines Exchange Reactions, Environmental Science & Technology, 47,
- 549 5755-5762, 10.1021/es4004685, 2013.
- Chang, Y., Wang, H., Gao, Y., Jing, S. a., Lu, Y., Lou, S., Kuang, Y., Cheng, K.,
- Ling, Q., Zhu, L., Tan, W., and Huang, R.-J.: Nonagricultural Emissions Dominate
- Urban Atmospheric Amines as Revealed by Mobile Measurements, Geophysical
- Research Letters, 49, e2021GL097640, https://doi.org/10.1029/2021GL097640, 2022.
- 554 Chen, D., Yao, X., Chan, C. K., Tian, X., Chu, Y., Clegg, S. L., Shen, Y., Gao, Y.,
- and Gao, H.: Competitive Uptake of Dimethylamine and Trimethylamine against
- 556 Ammonia on Acidic Particles in Marine Atmospheres, Environmental Science &
- 557 Technology, 56, 5430-5439, 10.1021/acs.est.1c08713, 2022a.
- Chen, Y., Lin, Q., Li, G., and An, T.: A new method of simultaneous
- 559 determination of atmospheric amines in gaseous and particulate phases by gas
- 560 chromatography-mass spectrometry, Journal of Environmental Sciences, 114, 401-
- 561 411, https://doi.org/10.1016/j.jes.2021.09.027, 2022b.
- Chen, Y., Tian, M., Huang, R. J., Shi, G., Wang, H., Peng, C., Cao, J., Wang, Q.,
- Zhang, S., Guo, D., Zhang, L., and Yang, F.: Characterization of urban amine-
- containing particles in southwestern China: seasonal variation, source, and processing,
- 565 Atmos. Chem. Phys., 19, 3245-3255, 10.5194/acp-19-3245-2019, 2019.

- Choi, N. R., Lee, J. Y., Ahn, Y. G., and Kim, Y. P.: Determination of atmospheric
- amines at Seoul, South Korea via gas chromatography/tandem mass spectrometry,
- 568 Chemosphere, 258, 127367, 10.1016/j.chemosphere.2020.127367, 2020.
- Corral, A. F., Choi, Y., Collister, B. L., Crosbie, E., Dadashazar, H., DiGangi, J.
- P., Diskin, G. S., Fenn, M., Kirschler, S., Moore, R. H., Nowak, J. B., Shook, M. A.,
- 571 Stahl, C. T., Shingler, T., Thornhill, K. L., Voigt, C., Ziemba, L. D., and Sorooshian,
- 572 A.: Dimethylamine in cloud water: a case study over the northwest Atlantic Ocean,
- 573 Environmental Science: Atmospheres, 2, 1534-1550, 10.1039/D2EA00117A, 2022.
- Dall'Osto, M., Airs, R. L., Beale, R., Cree, C., Fitzsimons, M. F., Beddows, D.,
- Harrison, R. M., Ceburnis, D., O'Dowd, C., Rinaldi, M., Paglione, M., Nenes, A.,
- 576 Decesari, S., and Simó, R.: Simultaneous Detection of Alkylamines in the Surface
- 577 Ocean and Atmosphere of the Antarctic Sympagic Environment, ACS Earth and
- 578 Space Chemistry, 3, 854-862, 10.1021/acsearthspacechem.9b00028, 2019.
- Facchini, M. C., Decesari, S., Rinaldi, M., Carbone, C., Finessi, E., Mircea, M.,
- Fuzzi, S., Moretti, F., Tagliavini, E., Ceburnis, D., and O'Dowd, C. D.: Important
- 581 Source of Marine Secondary Organic Aerosol from Biogenic Amines, Environmental
- 582 Science & Technology, 42, 9116-9121, 10.1021/es8018385, 2008.
- Feng, X., Wang, C., Feng, Y., Cai, J., Zhang, Y., Qi, X., Li, Q., Li, J., and Chen,
- 584 Y.: Outbreaks of Ethyl-Amines during Haze Episodes in North China Plain: A
- Potential Source of Amines from Ethanol Gasoline Vehicle Emission, Environmental
- 586 Science & Technology Letters, 9, 306-311, 10.1021/acs.estlett.2c00145, 2022.
- Gani, S., Bhandari, S., Seraj, S., Wang, D. S., Patel, K., Soni, P., Arub, Z., Habib,

- 588 G., Hildebrandt Ruiz, L., and Apte, J. S.: Submicron aerosol composition in the
- world's most polluted megacity: the Delhi Aerosol Supersite study, Atmos. Chem.
- 590 Phys., 19, 6843-6859, 10.5194/acp-19-6843-2019, 2019.
- 591 Ge, X., Wexler, A. S., and Clegg, S. L.: Atmospheric amines Part I. A review,
- 592 Atmospheric Environment, 45, 524-546,
- 593 https://doi.org/10.1016/j.atmosenv.2010.10.012, 2011a.
- 594 Ge, X., Wexler, A. S., and Clegg, S. L.: Atmospheric amines Part II.
- 595 Thermodynamic properties and gas/particle partitioning, Atmospheric Environment,
- 596 45, 561-577, https://doi.org/10.1016/j.atmosenv.2010.10.013, 2011b.
- Gibb, S. W., Mantoura, R. F. C., and Liss, P. S.: Ocean-atmosphere exchange and
- 598 atmospheric speciation of ammonia and methylamines in the region of the NW
- 599 Arabian Sea, Global Biogeochemical Cycles, 13, 161-178,
- 600 https://doi.org/10.1029/98GB00743, 1999.
- 601 He, K., Fu, T., Zhang, B., Xu, H., Sun, J., Zou, H., Zhang, Z., Hang Ho, S. S.,
- 602 Cao, J., and Shen, Z.: Examination of long-time aging process on volatile organic
- 603 compounds emitted from solid fuel combustion in a rural area of China,
- 604 Chemosphere, 333, 138957, https://doi.org/10.1016/j.chemosphere.2023.138957,
- 605 2023.
- 606 Ho, K.-F., Ho, S. S. H., Huang, R.-J., Chuang, H.-C., Cao, J.-J., Han, Y., Lui, K.-
- H., Ning, Z., Chuang, K.-J., Cheng, T.-J., Lee, S.-C., Hu, D., Wang, B., and Zhang,
- R.: Chemical composition and bioreactivity of PM2.5 during 2013 haze events in
- 609 China, Atmospheric Environment, 126, 162-170,

- 610 https://doi.org/10.1016/j.atmosenv.2015.11.055, 2016.
- 611 Ho, K. F., Ho, S. S. H., Huang, R.-J., Liu, S. X., Cao, J.-J., Zhang, T., Chuang,
- 612 H.-C., Chan, C. S., Hu, D., and Tian, L.: Characteristics of water-soluble organic
- 613 nitrogen in fine particulate matter in the continental area of China, Atmospheric
- Environment, 106, 252-261, https://doi.org/10.1016/j.atmosenv.2015.02.010, 2015.
- Huang, S., Song, Q., Hu, W., Yuan, B., Liu, J., Jiang, B., Li, W., Wu, C., Jiang,
- F., Chen, W., Wang, X., and Shao, M.: Chemical composition and sources of amines
- in PM2.5 in an urban site of PRD, China, Environmental Research, 212, 113261,
- 618 https://doi.org/10.1016/j.envres.2022.113261, 2022.
- Huang, X., Deng, C., Zhuang, G., Lin, J., and Xiao, M.: Quantitative analysis of
- 620 aliphatic amines in urban aerosols based on online derivatization and high
- 621 performance liquid chromatography, Environmental Science: Processes & Impacts,
- 622 18, 796-801, 10.1039/C6EM00197A, 2016.
- Kunwar, B. and Kawamura, K.: One-year observations of carbonaceous and
- 624 nitrogenous components and major ions in the aerosols from subtropical Okinawa
- 625 Island, an outflow region of Asian dusts, Atmos. Chem. Phys., 14, 1819-1836.
- 626 https://doi.org/1810.5194/acp-1814-1819-2014, 2014.
- Li, G., Liao, Y., Hu, J., Lu, L., Zhang, Y., Li, B., and An, T.: Activation of NF-κB
- 628 pathways mediating the inflammation and pulmonary diseases associated with
- atmospheric methylamine exposure, Environmental pollution, 252, 1216-1224,
- 630 https://doi.org/10.1016/j.envpol.2019.06.059, 2019.
- Lin, X., Xu, Y., Zhu, R.-G., Xiao, H.-W., and Xiao, H.-Y.: Proteinaceous Matter

- in PM2.5 in Suburban Guiyang, Southwestern China: Decreased Importance in Long-
- Range Transport and Atmospheric Degradation, J. Geophys. Res.: Atmos., 128,
- 634 e2023JD038516, https://doi.org/10.1029/2023JD038516, 2023.
- Liu, C., Li, H., Zheng, H., Wang, G., Qin, X., Chen, J., Zhou, S., Lu, D., Liang,
- 636 G., Song, X., Duan, Y., Liu, J., Huang, K., and Deng, C.: Ocean Emission Pathway
- and Secondary Formation Mechanism of Aminiums Over the Chinese Marginal Sea,
- 638 Journal of Geophysical Research: Atmospheres, 127, e2022JD037805,
- 639 https://doi.org/10.1029/2022JD037805, 2022a.
- 640 Liu, F., Bi, X., Zhang, G., Peng, L., Lian, X., Lu, H., Fu, Y., Wang, X., Peng, P.
- a., and Sheng, G.: Concentration, size distribution and dry deposition of amines in
- atmospheric particles of urban Guangzhou, China, Atmospheric Environment, 171,
- 643 279-288, https://doi.org/10.1016/j.atmosenv.2017.10.016, 2017.
- Liu, F., Zhang, G., Lian, X., Fu, Y., Lin, Q., Yang, Y., Bi, X., Wang, X., Peng, P.
- a., and Sheng, G.: Influence of meteorological parameters and oxidizing capacity on
- characteristics of airborne particulate amines in an urban area of the Pearl River Delta,
- 647 China, Environmental Research, 212, 113212,
- 648 https://doi.org/10.1016/j.envres.2022.113212, 2022b.
- 649 Liu, F., Bi, X., Zhang, G., Lian, X., Fu, Y., Yang, Y., Lin, Q., Jiang, F., Wang, X.,
- Peng, P. a., and Sheng, G.: Gas-to-particle partitioning of atmospheric amines
- observed at a mountain site in southern China, Atmospheric Environment, 195, 1-11,
- 652 https://doi.org/10.1016/j.atmosenv.2018.09.038, 2018.
- 653 Liu, T., Xu, Y., Sun, Q.-B., Xiao, H.-W., Zhu, R.-G., Li, C.-X., Li, Z.-Y., Zhang,

- 654 K.-Q., Sun, C.-X., and Xiao, H.-Y.: Characteristics, Origins, and Atmospheric
- Processes of Amines in Fine Aerosol Particles in Winter in China, J. Geophys. Res.:
- 656 Atmos., 128, e2023JD038974, https://doi.org/10.1029/2023JD038974, 2023.
- 657 Liu, Z., Li, M., Wang, X., Liang, Y., Jiang, Y., Chen, J., Mu, J., Zhu, Y., Meng,
- 658 H., Yang, L., Hou, K., Wang, Y., and Xue, L.: Large contributions of anthropogenic
- sources to amines in fine particles at a coastal area in northern China in winter,
- 660 Science of The Total Environment, 839, 156281,
- 661 https://doi.org/10.1016/j.scitotenv.2022.156281, 2022c.
- Ma, Y. J., Xu, Y., Yang, T., Xiao, H. W., and Xiao, H. Y.: Measurement report:
- 663 Characteristics of nitrogen-containing organics in PM2.5 in Ürümgi, northwestern
- 664 China differential impacts of combustion of fresh and aged biomass materials,
- 665 Atmos. Chem. Phys., 24, 4331-4346, 10.5194/acp-24-4331-2024, 2024.
- Møller, K. H., Berndt, T., and Kjaergaard, H. G.: Atmospheric Autoxidation of
- 667 Amines, Environmental Science & Technology, 54, 11087-11099,
- 668 10.1021/acs.est.0c03937, 2020.
- Murphy, S. M., Sorooshian, A., Kroll, J. H., Ng, N. L., Chhabra, P., Tong, C.,
- 670 Surratt, J. D., Knipping, E., Flagan, R. C., and Seinfeld, J. H.: Secondary aerosol
- 671 formation from atmospheric reactions of aliphatic amines, Atmos. Chem. Phys., 7,
- 672 2313-2337, 10.5194/acp-7-2313-2007, 2007.
- Nielsen, C. J., Herrmann, H., and Weller, C.: Atmospheric chemistry and
- environmental impact of the use of amines in carbon capture and storage (CCS),
- 675 Chemical Society Reviews, 41, 6684-6704, 10.1039/C2CS35059A, 2012.

- Qiu, C. and Zhang, R.: Multiphase chemistry of atmospheric amines, Physical
- 677 Chemistry Chemical Physics, 15, 5738-5752, 10.1039/C3CP43446J, 2013.
- Sauerwein, M. and Chan, C. K.: Heterogeneous uptake of ammonia and
- dimethylamine into sulfuric and oxalic acid particles, Atmos. Chem. Phys., 17, 6323-
- 680 6339, 10.5194/acp-17-6323-2017, 2017.
- 681 Shen, W., Ren, L., Zhao, Y., Zhou, L., Dai, L., Ge, X., Kong, S., Yan, Q., Xu, H.,
- Jiang, Y., He, J., Chen, M., and Yu, H.: C1-C2 alkyl aminiums in urban aerosols:
- 683 Insights from ambient and fuel combustion emission measurements in the Yangtze
- 684 River Delta region of China, Environmental pollution, 230, 12-21,
- 685 https://doi.org/10.1016/j.envpol.2017.06.034, 2017.
- Shen, X., Chen, J., Li, G., and An, T.: A new advance in the pollution profile,
- 687 transformation process, and contribution to aerosol formation and aging of
- atmospheric amines, Environmental Science: Atmospheres, 3, 444-473,
- 689 10.1039/D2EA00167E, 2023.
- Shu, Q., Pei, C., Lin, X., Hong, D., Lai, S., and Zhang, Y.: Variations of
- aminiums in fine particles at a suburban site in Guangzhou, China: Importance of
- 692 anthropogenic and natural emissions, Particuology, 80, 140-147,
- 693 https://doi.org/10.1016/j.partic.2022.11.019, 2023.
- Tao, Y., Liu, T., Yang, X., and Murphy, J. G.: Kinetics and Products of the
- Aqueous Phase Oxidation of Triethylamine by OH, ACS Earth and Space Chemistry,
- 5, 1889-1895, 10.1021/acsearthspacechem.1c00162, 2021.
- Tao, Y., Ye, X., Jiang, S., Yang, X., Chen, J., Xie, Y., and Wang, R.: Effects of

- amines on particle growth observed in new particle formation events, Journal of
- 699 Geophysical Research: Atmospheres, 121, 324-335,
- 700 https://doi.org/10.1002/2015JD024245, 2016.
- Tian, D., Fan, J., Jin, H., Mao, H., Geng, D., Hou, S., Zhang, P., and Zhang, Y.:
- 702 Characteristic and Spatiotemporal Variation of Air Pollution in Northern China Based
- on Correlation Analysis and Clustering Analysis of Five Air Pollutants, Journal of
- 704 Geophysical Research: Atmospheres, 125, e2019JD031931,
- 705 https://doi.org/10.1029/2019JD031931, 2020.
- Tong, D., Chen, J., Qin, D., Ji, Y., Li, G., and An, T.: Mechanism of atmospheric
- organic amines reacted with ozone and implications for the formation of secondary
- 708 organic aerosols, Science of The Total Environment, 737, 139830,
- 709 https://doi.org/10.1016/j.scitotenv.2020.139830, 2020.
- Wang, L., Lal, V., Khalizov, A. F., and Zhang, R.: Heterogeneous Chemistry of
- 711 Alkylamines with Sulfuric Acid: Implications for Atmospheric Formation of
- 712 Alkylaminium Sulfates, Environmental Science & Technology, 44, 2461-2465,
- 713 10.1021/es9036868, 2010.
- Wang, M., Wang, Q., Ho, S. S. H., Li, H., Zhang, R., Ran, W., Qu, L., Lee, S.-c.,
- and Cao, J.: Chemical characteristics and sources of nitrogen-containing organic
- compounds at a regional site in the North China Plain during the transition period of
- 717 autumn and winter, Science of The Total Environment, 812, 151451,
- 718 https://doi.org/10.1016/j.scitotenv.2021.151451, 2022.
- Xie, H., Feng, L., Hu, Q., Zhu, Y., Gao, H., Gao, Y., and Yao, X.: Concentration

- and size distribution of water-extracted dimethylaminium and trimethylaminium in
- atmospheric particles during nine campaigns Implications for sources, phase states
- and formation pathways, Science of The Total Environment, 631-632, 130-141,
- 723 https://doi.org/10.1016/j.scitotenv.2018.02.303, 2018.
- Xu, Y., Dong, X.-N., Xiao, H.-Y., He, C., and Wu, D.-S.: Water-Insoluble
- 725 Components in Rainwater in Suburban Guiyang, Southwestern China: A Potential
- 726 Contributor to Dissolved Organic Carbon, Journal of Geophysical Research:
- 727 Atmospheres, 127, e2022JD037721, https://doi.org/10.1029/2022JD037721, 2022a.
- Xu, Y., Dong, X.-N., Xiao, H.-Y., Zhou, J.-X., and Wu, D.-S.: Proteinaceous
- Matter and Liquid Water in Fine Aerosols in Nanchang, Eastern China: Seasonal
- Variations, Sources, and Potential Connections, J. Geophys. Res.: Atmos., 127,
- e2022JD036589. https://doi.org/036510.031029/032022JD036589, 2022b.
- 732 Xu, Y., Dong, X. N., He, C., Wu, D. S., Xiao, H. W., and Xiao, H. Y.: Mist
- cannon trucks can exacerbate the formation of water-soluble organic aerosol and
- PM2.5 pollution in the road environment, Atmos. Chem. Phys., 23, 6775-6788,
- 735 10.5194/acp-23-6775-2023, 2023.
- Xu, Y., Miyazaki, Y., Tachibana, E., Sato, K., Ramasamy, S., Mochizuki, T.,
- 737 Sadanaga, Y., Nakashima, Y., Sakamoto, Y., Matsuda, K., and Kajii, Y.: Aerosol
- 738 Liquid Water Promotes the Formation of Water-Soluble Organic Nitrogen in
- Submicrometer Aerosols in a Suburban Forest, Environ. Sci. Technol., 54, 1406-1414.
- 740 https://doi.org/1410.1021/acs.est.1409b05849, 2020.
- 741 Yang, T., Xu, Y., Ye, Q., Ma, Y. J., Wang, Y. C., Yu, J. Z., Duan, Y. S., Li, C. X.,

- 742 Xiao, H. W., Li, Z. Y., Zhao, Y., and Xiao, H. Y.: Spatial and diurnal variations of
- 743 aerosol organosulfates in summertime Shanghai, China: potential influence of
- 744 photochemical processes and anthropogenic sulfate pollution, Atmos. Chem. Phys.,
- 745 23, 13433-13450, 10.5194/acp-23-13433-2023, 2023a.
- Yang, X.-Y., Cao, F., Fan, M.-Y., Lin, Y.-C., Xie, F., and Zhang, Y.-L.: Seasonal
- variations of low molecular alkyl amines in PM2.5 in a North China Plain industrial
- 748 city: Importance of secondary formation and combustion emissions, Science of The
- 749 Total Environment, 857, 159371, https://doi.org/10.1016/j.scitotenv.2022.159371,
- 750 2023b.
- 751 Yang, X., Huang, S., Li, D., Xu, H., Zeng, Y., Yang, L., Wang, D., Zhang, N.,
- Cao, J., and Shen, Z.: Water-soluble organic matter with various polarities in PM2.5
- over Xi'an, China: Abundance, functional groups, and light absorption, Particuology,
- 754 84, 281-289, https://doi.org/10.1016/j.partic.2023.07.005, 2024.
- 755 Yao, L., Wang, M. Y., Wang, X. K., Liu, Y. J., Chen, H. F., Zheng, J., Nie, W.,
- Ding, A. J., Geng, F. H., Wang, D. F., Chen, J. M., Worsnop, D. R., and Wang, L.:
- 757 Detection of atmospheric gaseous amines and amides by a high-resolution time-of-
- 758 flight chemical ionization mass spectrometer with protonated ethanol reagent ions,
- 759 Atmos. Chem. Phys., 16, 14527-14543, 10.5194/acp-16-14527-2016, 2016.
- Yao, L., Garmash, O., Bianchi, F., Zheng, J., Yan, C., Kontkanen, J., Junninen,
- H., Mazon, S. B., Ehn, M., Paasonen, P., Sipilä, M., Wang, M., Wang, X., Xiao, S.,
- 762 Chen, H., Lu, Y., Zhang, B., Wang, D., Fu, Q., Geng, F., Li, L., Wang, H., Qiao, L.,
- Yang, X., Chen, J., Kerminen, V.-M., Petäjä, T., Worsnop, D. R., Kulmala, M., and

- Wang, L.: Atmospheric new particle formation from sulfuric acid and amines in a
- 765 Chinese megacity, Science, 361, 278-281, doi:10.1126/science.aao4839, 2018.
- You, Y., Kanawade, V. P., de Gouw, J. A., Guenther, A. B., Madronich, S., Sierra-
- Hernández, M. R., Lawler, M., Smith, J. N., Takahama, S., Ruggeri, G., Koss, A.,
- Olson, K., Baumann, K., Weber, R. J., Nenes, A., Guo, H., Edgerton, E. S., Porcelli,
- L., Brune, W. H., Goldstein, A. H., and Lee, S. H.: Atmospheric amines and ammonia
- measured with a chemical ionization mass spectrometer (CIMS), Atmos. Chem.
- 771 Phys., 14, 12181-12194, 10.5194/acp-14-12181-2014, 2014.
- 772 Zhang, B., Shen, Z., He, K., Sun, J., Huang, S., Xu, H., Li, J., Ho, S. S. H., and
- 773 Cao, J.-j.: Insight into the Primary and Secondary Particle-Bound Methoxyphenols
- and Nitroaromatic Compound Emissions from Solid Fuel Combustion and the
- Updated Source Tracers, Environmental Science & Technology, 57, 14280-14288,
- 776 10.1021/acs.est.3c04370, 2023a.
- 777 Zhang, B., Shen, Z., He, K., Zhang, L., Huang, S., Sun, J., Xu, H., Li, J., Yang,
- L., and Cao, J.: Source Profiles of Particle-Bound Phenolic Compounds and Aromatic
- 779 Acids From Fresh and Aged Solid Fuel Combustion: Implication for the Aging
- 780 Mechanism and Newly Proposed Source Tracers, Journal of Geophysical Research:
- 781 Atmospheres, 128, e2023JD039758, https://doi.org/10.1029/2023JD039758, 2023b.
- Zhang, R., Shen, J., Xie, H. B., Chen, J., and Elm, J.: The role of organic acids in
- new particle formation from methanesulfonic acid and methylamine, Atmos. Chem.
- 784 Phys., 22, 2639-2650, 10.5194/acp-22-2639-2022, 2022.
- 785 Zhang, W., Zhong, J., Shi, Q., Gao, L., Ji, Y., Li, G., An, T., and Francisco, J. S.:

- 786 Mechanism for Rapid Conversion of Amines to Ammonium Salts at the Air–Particle
- 787 Interface, Journal of the American Chemical Society, 143, 1171-1178,
- 788 10.1021/jacs.0c12207, 2021.

- Zhang, Y.-L. and Cao, F.: Fine particulate matter (PM2.5) in China at a city level,
- 790 Scientific Reports, 5, 14884, 10.1038/srep14884, 2015.
- Zheng, J., Ma, Y., Chen, M., Zhang, Q., Wang, L., Khalizov, A. F., Yao, L.,
- Wang, Z., Wang, X., and Chen, L.: Measurement of atmospheric amines and ammonia
- using the high resolution time-of-flight chemical ionization mass spectrometry,
- 794 Atmospheric Environment, 102, 249-259,
- 795 https://doi.org/10.1016/j.atmosenv.2014.12.002, 2015.